# RED LIGHTHOUSE-DOCK LIGHT 12-17nM

#### **SAFE AREA IP66**





1

## RED LIGHTHOUSE-DOCK LIGHT 12-17nM TECHNICAL SPECIFICATIONS

#### **KEY FEATURES**

- Based on LED technology
- Night mode, red flashing (Isophase or occulting)
- Long life time >10+ years life expectancy
- Low consumption
- Stabilised light output
- Lightweight and compact
- Low wind load factor
- Alarm/remote status control
- Easy to install
- No RF-radiations
- Light output alignment device

#### **ELECTRICAL FEATURES**

- Average power consumption for isophase flashing (ISO W): 25W
- Average power consumption for occulting flashing (Oc. W): from 30W to 50W
- LED feeded at constant current
- Lightning protection surge arrester

#### **OPTICAL FEATURES**

- Horizontal beam radiation 360° or 180°
- PMMA lens
- Light intensity for luminous range for 74% (0,74T) atmospheric transmissivity

#### **OPTIONS**

- Twin version: two galvanically separated circuits in the same fixture
- Anti bird protection
- Beacon support bracket
- Power supply AC or DC
- GPS (Global Position System) syncro
- Available with solar battery system
- Available for 7nM,10nM, 12nM, 17nM

#### MECHANICAL FEATURES

- Anodised aluminium body with heat-sink for natural draft air cooling
- RAL7035 painted aluminium body lamp
- Bottom wind collector for central heatsink cooling
- Borosilicate glass cover protection
- Silicon gasket
- Degree of protection: IP66
- Operating temperature: -50°C to +80°C
- Storage temp. range: -20°C to +45°C
- Lamp unit weight: 6kg

#### **APPLY TO**

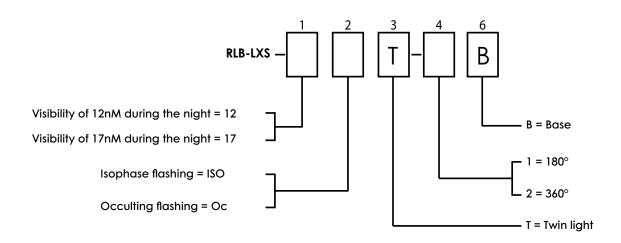
- Lighthouse:
  - ° Red light is used to identify dangerous areas and warn ships that the waters are not safe (R)
  - ° Red light is used to identify the starboard (right) side of a channel (R)

#### **INTERNATIONAL REGULATION**

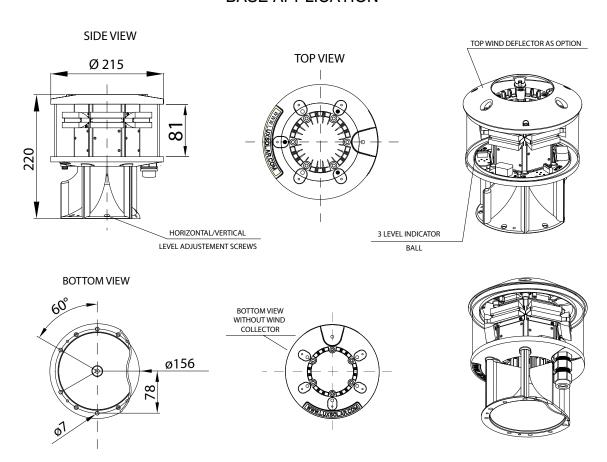
- IALA Maritime Buoyage System and other aids to navigation
- IALA guideline No. 1049, Edition 2, December 2007
- CE marking

## **RED LIGHTHOUSE-DOCK LIGHT 12-17nM**

#### **ODER CODE**

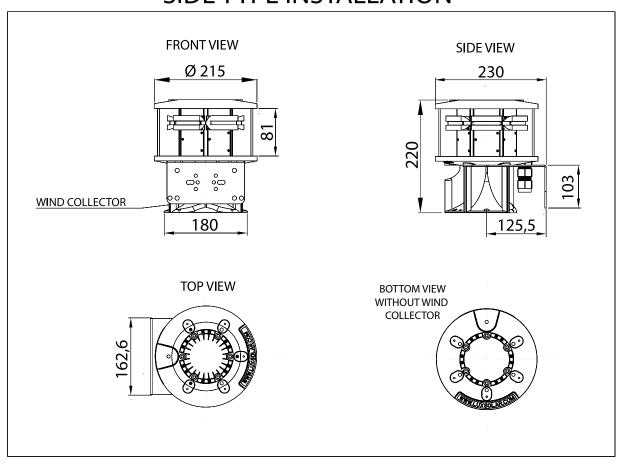


#### **BASE APPLICATION**



## **RED LIGHTHOUSE-DOCK LIGHT 12-17nM**

### SIDE TYPE INSTALLATION







#### **COMPLIANCE**



#### **FEATURES**

































TYPICAL APPLICATION

